

JUNE 2020

Astrea Academy Dearne
Authored by: Vicky Conway – Vice Principal



Polaris Project Dearne - 2020

Transition – Subject Based Approach

Welcome to Astrea Academy Dearne, I hope by now you have had the opportunity to look through our transition information via our website: www.astreadearne.org where you will find a presentation on everything that you will need to know for September, as well as a virtual tour and 4 weeks of transition activities (also in this booklet) to ensure that you really get to know us!

At Astrea Dearne we are one big family, that includes yourself, parents/carers, staff and our local community, as well as our Astrea Trust schools and so on.

#TeamDearne

Our transition will be a little different this year, so our amazing team of teachers have put together some subject specific activities in order to get you ready and raring to go in September.

We really hope that you enjoy the activities we have set, if you would like to share the work you do with us please tweet us on Twitter at:

@AADTransition or @Vconway85

Alternatively you can email us on: <u>Transition@AstreaDearne.org</u>

We look forward to seeing you in September!

From all the staff and pupils at Astrea Dearne @



English at Astrea Dearne



English – Using Sensory Imagery.

The wind's icy breath pierced my skin as I clung to the belief that today we would finally reach the summit.

- and label the word class. 1. Copy the sentence
- 2. Identify the language technique used in the sentence.
- 3. List six synonyms for the word "icy".
- Improve the sentence and justify any changes you have made. 4.
- 5. What are the five different senses?
- 6. Produce a sentence for each of the following images and senses:

Touch: Start a sentence with 'As ...'

As I felt the course granite beneath my fingertips, I suddenly began to feel at home.

Taste: Start a sentence with a verb.

Gripping tightly onto the rope, I suddenly felt the bitter taste of bile on the back of my throat.

Smell: Use personification.

The scent of burning wood began its gentle dance across the camp.

Sight: Start with an adjective.

Lush vegetation completely covered the mountainside.

Sound: Start with a simile.

Like a sickening alarm, I heard the scream of my partner as he lost his footing.



7. Read the extract and label any examples of sensory imagery you find.

The wind's icy breath pierced my skin as I clung to the belief that today we would finally reach the summit. My skin was cracked with ice and fatigue. Despite trying to keep my spirits up, the coldness was beginning to penetrate my veins; its cruel cold fingers clawed my every thought. I wondered how long we could go on like this, how long I could stare into the endless abyss, the endless sea of troubled white snow. I began to think that the mountain was like a demon, taunting me, laughing at my bruised and battered fingers, sneering at our lack of food supplies. The acids from my stomach churned inside, leaving a sour taste on my tongue.

'Prusik knot!' Simon shouted against the wailing wind, reminding me to prepare myself for the ascent. My hands fumbled with the coarse rope. My brain knew what to do: over, then under, across, then down. Yet my fingers could not move, frozen and sore from the mountain's rough terrain. Suddenly the rope began to slip from my fingers, falling through them like sand. I was helpless as I fell down the mountain, unable to cling to the rope properly, my body thumped against the rocks like a child erratically beating a drum. The sour taste was replaced with something much more sinister; fear.

My left leg hung lifelessly on my body as the cruel wind made communication between Simon and I almost impossible. I swung violently between the rocks, making it impossible for Simon to maintain balance above. Suddenly, a sobering thought entered my mind. Simon was smart, Simon would know what to do, Simon would do the right thing, he was the best climber after all. My heart began to beat frantically with a painful pulsing of realization. This was it. He was going to cut the rope...

- 8. Continue Joe's narrative.
 - What happens after the rope has been cut?
 - How does he feel?
 - Where does he fall and how?

Write a paragraph continuing Joe's narrative, which makes use of sensory imagery. Include sentences beginning with: a simile, a verb, an adjective.

My heart began to beat frantically with a painful pulsing of realization. This was it. He was going to cut the rope.

9. Highlight your most effective example of sensory imagery. Explain why you think it is an effective example:

I included the phrase, "the wind was screaming" which helped to show that the experience must have been frightening for the characters and that the weather seemed violent and dangerous.



Maths at Astrea Dearne

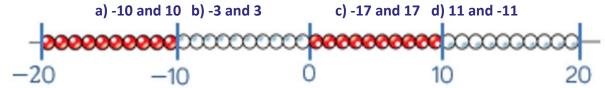
Hello, year 6! Welcome to maths at Astrea Academy Dearne. These tasks have been based upon the key skills and topics that come up most frequently throughout year 7. If you require any further work or help, then please use the links below. We can't wait to meet you all in September!

- 1) Corbett Maths www.corbettmaths.com
- 2) Numerise https://learning.sparx.co.uk/secondary-ready

Topic One - Negative numbers

Question 1.

Find the following pairs of numbers on the diagram, what do you notice?



Does "0" have a matching number?

Question 2.

Place the following numbers in order, starting with the smallest.

Question 3.

Adam says, "-4 > -2, because 2 is smaller than 4".

Comment on Adam's statement stating whether you or disagree. You must provide mathematical evidence to support your answer.

Topic Two - Four operations with negative numbers

Question 1.

Complete the equation for each representation.



Question 2.

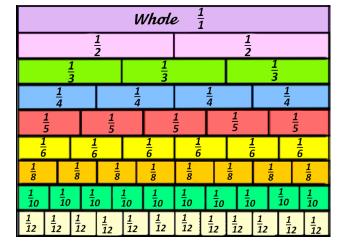
Work out the missing numbers in the following calculations.

Topic Three – Equivalent and Simplifying Fractions

Question 1.

Using the fraction wall bar model to aid you, how many fractions can you find that are equivalent to:

- a) One-half
- b) One-third
- c) Three-quarters
- d) One and two-sixths



Question 2.

Using pictures and words, show which fraction in each pair is larger.

$$\frac{2}{5}$$
 , $\frac{3}{10}$

$$\frac{8}{9}$$
 , $\frac{4}{3}$

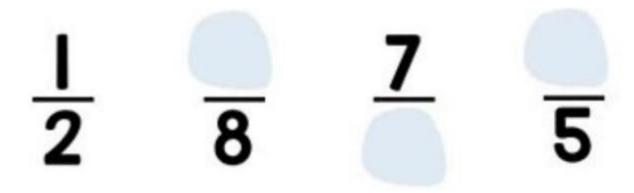
$$\frac{2}{3}$$
, $\frac{4}{5}$



Maths Challenge

This is a challenge with a difference! We would like you to complete the following question using a diagram (examples can be seen throughout the previous questions) that you have made. This can be a poster, something on your computer or anything else that you think of, let your imaginations run wild! The best ones will be put on Twitter to show your skills off to the world. Good luck!

Megan puts 4 fractions in order, starting with the smallest.



She has spilt some paint on some parts of the fractions.

- a) What could the missing numbers be?
- b) Are these the only possible numbers?



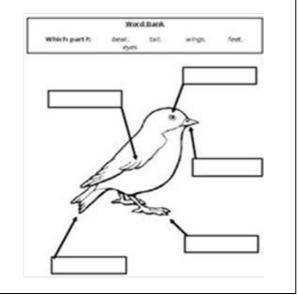
Science at Astrea Dearne

Get Ready for Biology

Special features of a bird

In a local park, choose a bird to watch closely.

- 1. Label the parts of the bird
- 2. Why do you think the bird needs wings?
- 3. Why does it have claws?
- 4. Why does the bird have feathers?



Parts of a leaf

On a visit to a park or on a walk, find a tree and collect a leaf. Use books or the internet to identify the tree from the leaf.

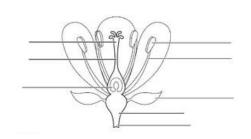
In the space below, draw the leaf and label as many parts as you can.

My Leaf

Parts of a flower

Label this diagram of a flower

Parts of a flower



Local Wildlife

Think about the living things you might find in your garden or in a local park. List as many organisms from your area as you can. Divide the list into producers, herbivores and carnivores.

Producer Herbivores **Carnivores**

Get Ready for Biology

Complete the tasks using what you know about the human body

Healthy eating

During your time off find three different chocolate bars/ sweets of your choice, or three different soft drinks of your choice.

Look for the for the nutritional information on the wrappers or bottles. Fill in the table below with the nutritional information about the bars or drinks.

Name of chocolate bar or drink	Carbohydrates (per 100 grams)	Fats (per 100 grams)	Protein (per 100 grams)	Calories

1. Which of the chocolate bars or drinks is the healthiest? Use the table to help you answer.

ΤI	ne	Hu	mai	n H	eart
----	----	----	-----	-----	------

Answer these question using what you know about the human heart

Where is the hearts found in the body? _____

What does the heart do? _____

Your pulse measures how many times your heart beats in one minute. Your pulse goes up when you exercise.

- Record your pulse when you are resting, and fill in the table
- Now jog on the spot, or do star jumps for two minutes
- Measure your pulse again and fill in the table

Resting pulse	Pulse after exercise
(beats per minute)	(beats per minute)

What is the effect of exercise on your pulse rate? Use your table to help you decide.



History at Astrea Dearne

History

What do we know about Ancient Greek culture?

Tasks:

- 1. Read each section of Greek culture and write a short paragraph explaining why it was important to the Ancient Greeks.
- 2. Draw a large image of a Greek city and label all of the different things that would be happening there. E.g. a group of people making pottery, a Greek festival taking place and people telling stories. You MUST include all of the points from the information sheets.

Architecture and sculpture

The Greeks believed that the secret to making a great building was maths. They carefully designed and measured their buildings, making sure they got all their angles, shapes and sizes right.



Their temples were held up with stone columns and sometimes decorated with stone carvings of famous battles from Greek myths.

The Greeks were really good at making statues too. Master sculptors carved lifelike marble statues and decorated them with brightlycoloured paints.

There were three main designs of columns in Greek architecture - Doric (left), Ionic (middle) and Corinthian (right).

To make them even more spectacular, they added some gold, bronze and ivory jewellery - this would glint and sparkle in the sunlight.



Ancient Greek Pottery



The Greeks were famous for their clay pots. Potters in the city states of Corinth and Athens made beautiful pottery. They used a watery clay mixture to make patterns on the clay before it was hard. Then the pot was baked in an oven called a kiln. The areas painted with the clay mixture turned black and the unpainted areas

What Greek festivals were there?

The Greeks were always putting on big parties for their gods.

Athens was the place to go in ancient Greece for culture. Every four years, Athens held the **Panathenaic Games**. Thousands of people paraded through the city to worship the god Athena. There were competitions for athletics, poetry reading and music. The Games ended with an enormous all-night banquet.

Athens was the place to go for plays too. The city put on a drama festival called the **Dionysia** in honour of the god Dionysus. He was the god of the theatre and wine. The festival was a bit like a competition. Judges gave prizes for their favourite tragedy and comedy performances.



The lyre was a popular instrument at many festivals. A lyre is a bit like a small harp and musicians play it by strumming or plucking it. It was sometimes used to

The **Pythian Games** were held in Delphi for the god Apollo. They were a bit like the Olympic Games, but there were competitions for music, painting, acting and dancing, as well as athletics.

Did the Greeks invent government?

In ancient Athens, citizens would gather together on a dusty hill called the Pnyx. Here they would decide the city's laws and who should sit on its ruling council. This was 'democracy' or 'rule by the people'.

All 30,000 citizens were men. Women and slaves didn't get a say. A citizen could speak for the time it took water to run from one jar into another. When this water clock ran out, it was someone else's turn.



This ostracon has the name 'Themistocles' written on it. He led the Athenian navy in the war with Persia, but was later ostracised

A jury of 500 citizens decided if someone was guilty of law-breaking. Punishments included death. Citizens could also vote to get rid of people they disliked. Each man wrote a name on a broken bit of pottery called an 'ostracon'. Anyone named more than 600 times got kicked out of the city.

Today, we also live in a democracy. Unlike in ancient Greece, women get to vote, too. Juries of 12 people decide if someone is guilty of a crime - we don't

use ostracons anymore!

How did the Greeks change sport?

The Greeks loved sport as much as we do. They enjoyed the discus, javelin, long jump, boxing and horse racing. Athletes prayed to Nike, the goddess of victory - she's still a big name in sport today!



Greek men and boys trained in a gymnasium. We also go to the gym, although today women and girls are welcome too. The Greeks loved to watch races in a big, open-air 'stadion', very like a modern sports stadium.

Every four years the Greeks held a special sporting festival at Olympia - the Olympic Games. These inspired the modern Olympics which began in 1896. Some of the events were very similar. Like the Greeks, we also hold the Olympics every four years.

This is a terracotta statue of Nike, the goddess of victory. She is holding a wreath ready to

Legend tells of Pheidippides, who fought at the battle of Marathon in 490BC. When the Greeks won, he ran 26 miles (42 km) to Athens with the news – and then fell down dead. Modern marathon races cover the same distance as his epic run.

Did the Greeks change the way we think?

Ancient Greek thinkers made big discoveries. Pythagoras found ways to measure and describe shapes that we still use in maths today.

Herodotus wrote a history of the Greeks. He based this on eyewitness reports, something today's historians also try to do. Socrates and Plato were philosophers. They asked, "What is a good life?" and "How do we think?" Philosophers in our time also try to answer these questions.

Ancient Greek stories are still told today. We love films about superheroes and monsters. Our TV soaps are full of stories about long-lost children returning to find their parents - just as ancient Greek plays were.



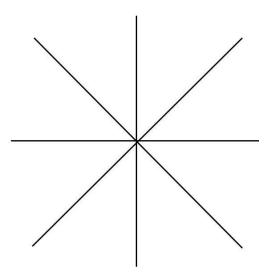
Geography at Astrea Dearne

1. Complete the two compass roses below, one is a four-point compass and the other is an eight-point compass.

Four Point Compass

Eight Point Compass





2. To help you remember the correct order of the four cardinal points always recite the following:

NEVER

EAT

SHREDDED

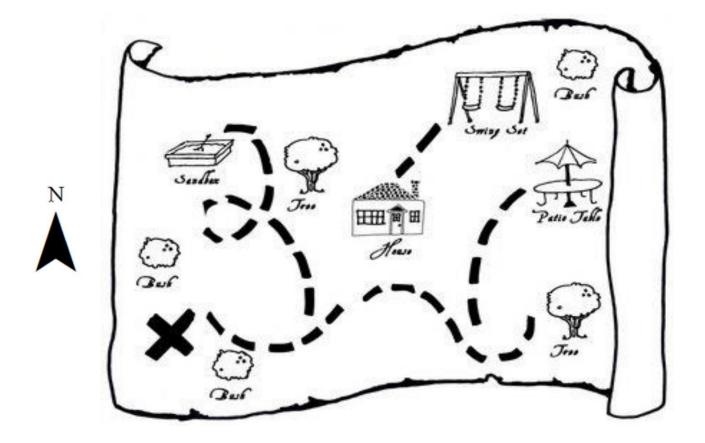
WHEAT

3. To help you remember the four cardinal points make up two rhymes of your own below:

4. Complete the passage below by drawing in the correct map symbol after the underlined word. You must research the actual OS map symbol for each feature to ensure the symbol you draw in is correct.

"I sat by the <u>river</u>	just where it joined the lake	. It was very wet and marshy	. In the
	. There was a Pub	lic	
distance I could see a	main road House	and parking	was available.
Behind me there was orchard	•	at it was going to be knocked down	n and turned
into a large Golf	. I could also see a railway	,	
Course	line	. I decided my visit was n	ow over and it
was time to return to			
station	, just over	the hill by the coniferous woods	

5. Study the map of a garden below and answer the following questions.





1.	What is the name of the object <u>east</u> of the house?
2.	If you walk in a <u>north east</u> direction from the house, what would be the first feature you would come across?
3.	There are three bushes on the map what is each of their directions from the patio table? Bush 1 direction Bush 2 direction Bush 3 direction
4.	Name the most northerly feature on the map:
5.	What is the name of the object south east of the house?
6.	If you walk in a <u>south west</u> direction from the swing set, what would be the first feature you would come across?
7.	What direction is the sandbox from the swing set?



Religious Studies at Astrea Dearne

Year 6 Transition: Introduction to Religion and Ethics @ Astrea Dearne

In Religion and Ethics at Astrea Dearne we have two main learning aims AT1: learning about Religion and AT2: Learning from Religion.

Learning about religion

Facts about religion How people act/ behave Beliefs, history, worship, actions

Learning from religion

How does it make people feel?

How can I relate it to my life?

The Six main world religions

There are 6 main religions around the world. Can you name them?

Religious Symbols

Each religion has its own symbol. A symbol is a very important way to recognise something all around the world even in different languages. Can you guess these symbols from all over the world?







Symbols are very important in religion. Which one belong to which religion?



(1) use BBC Bitesize to help you complete this task on Hinduism						
Hinduism is the world's religion. It is believed to be over years old. There are 500 million in the world today of						
them live in the The word 'Hindu' comes from the River in Hindus believe in one great God or power called He comes in different forms is allowed to become a Hindu.						
oldest	Indus	400,000 Brahman	Hindus many		UK	5000



<u>Christianity</u>

Watch the following video and answer the questions below

https://www.bbc.co.uk/bitesize/topics/z4tb4wx

- 1. Who founded/started Christianity?
- 2. Where Christianity did start?
- 3. When did Christianity did start?
- 4. Explain 3 of the main beliefs of Christians
- 5. What symbols shows Christianity?
- 6. Why Christians have certain symbols that are very important to them?

Buddhism

Watch the following clip on the introduction to Buddhism.

https://www.youtube.com/watch?v=ZTI3P9zx-oY

What are the answers to the following questions?

- 1. Who was the Buddha?
- 2. What country is Buddhism from?
- 3. What is the Buddhist way of life based on?
- 4. What did his followers call him?
- 5. What do Buddhists believe everyone wants to be?
- 6. What four sights did the Siddhartha see when leaving the palace
- 7. Do you think you could give up everything to go in search for the truth?

Judaism

Find the 10 listed words on Judaism in the wordsearch.

Rabbi	Jerusalem David	Torah	Synagogue	Star of
Kosher	Hannukah	Israel	Hebrew	Jewish

Circle the words when you find them.

Т	E	5	У	2	Α	G	0	G	U	E	R	Н	U
0	Z	Т	K	В	7	I	Т	J	Е	W	I	5	Н
R	Α	В	В	I	Q	5	Р	Н	Е	В	R	Е	W
Α	D	Ι	5	Т	Α	R	0	F	D	Α	V	Ι	D
Н	Α	7	7	U	K	Α	Н	E	V	Р	5	J	0
Α	G	W	F	Т	Н	Е	U	K	0	5	Н	Е	R
J	Е	R	U	5	Α	L	Е	M	Е	В	Т	R	Α

Islam

Using your own	knowledge and research, fill in the missing	gaps
Islam is a	faith. This means that Muslims only be	lieve in God.
Islam means	and a Muslim is someone who	him/herself to the will of God.
The name	is the most common name in the world	
The Qur'an is w	ritten in the Arabic	
The following E	nglish words are borrowed from Arabic:	, and
<u>Sikhism</u>		

Mool Mantra' is Gurmukhi for 'main chant'. It is found in the Sikh holy book, the Guru Granth Sahib, and is considered to be the most important belief of Sikhism.

'There is only one God. His name is truth. Present in all beings, creator of everything, he is without fear or hate. He is timeless, beyond birth and death. Self-existent, he is known by the Gurus'

How would belief in the Mool Mantra affect a Sikh's behaviour?



ICT and Computing at Astrea Dearne

Project 1 – How I Use Technology in My Life

This section does not require any internet, just your own knowledge.

Questions in this project:

- 1. Write a list of the technology do you use for school, at home, for entertainment, for communicating?
- 2. Why do you use this technology? Is it different to how others might use it? Adults?
- 3. When do you use this technology?
- 4. What are the benefits to you?
- 5. What are the Disadvantages to you?
- 6. How will this technology develop in the future?
- 7. Design your own new piece of technology



Project 2 - Cyber Security and Hacking

This section will require you to use the internet **Questions in this project:**

- 1. What is cyber security?
- 2. What is hacking?
- 3. Find news articles about cyber security.
- 4. What jobs and careers available in cyber security?
- 5. What are the examples of cyber security crime?
- 6. What would you do to stop online crime?
- 7. Types of cybercrime.



Project 3 – The History of Computers

This section will require you to use the internet

Questions in this project:

- 1. When was the first computer made?
- 2. Who are the Important people that helped develop computers through history?
- 3. Create a timeline of the Important years and dates in computing history.
- 4. How have computers and technology developed over time.
- 5. What is the history of games consoles?
- 6. What is your opinion on how computers will be used in the future?

Rate your effort

Effort	1	2	3	4	5
Research	1	2	3	4	5
Quality	1	2	3	4	5
Resilience	1	2	3	4	5



MFL at Astrea Dearne – French

1 Match	the English	colours with	the Fr	ench c	olours:	
e.g. 1. Red 2. Blue 3. Yellow 4. Green 5. White 6. Black 7. Orange 8. Purple 9. Brown			2. \ 3. J 4. ii 5. \ 6. (7. ii 8. ii	Orange		
2 Unjum	ible the colo	ours below;) _{co}	lour in	the Frenc	ch flag;
vter_bancl_nroi_ogenavteiol_mram				Blec	Blanc	Rouge
4 Fill in		letters to ma has been pro				s. The
(3) tr_is	(5) c_nq	(1) _n (10)	d_x	(9) n_i	uf	
(7) s_pt	(4) q_atr_	(2) d_ux (8	3) hu_t	t (6) s	_x	
5 F	te-write the	numbers in I (smallest t			ending or	der
				7		

10.____

MFL at Astrea Dearne – Spanish

Match the English colours with the Spanish colours: eag. Marrón Red Morado Blue Amarillo Yellow 4. Blanco Green Verde 5. White Naranja. Black Azul 7. Orange Rojo Purple Negro Brown Unjumble the colours below: greon = ______ Colour in the Spanish flag; 2. luza = ______ coblan = _____ Iilarom = _____ 5. joro = _____ veerd = _____ nómarr = _____ ranjana = ______ domrora = _____ Fill in the missing letters to make the correct numbers. The number has been provided in brackets. (3) tr_s (5) c_nco (1) _no (10) d_ez (9)n_eve (7) s_ete (4) cu_tr_ (2) d_s (8) oc_o (6) s_is Re-write the numbers in Spanish in ascending order (smallest to biggest). ·B._____

9.

Art and Photography at Astrea Dearne

Welcome to Art and Photography at 'The Dearne'!!!

Below are a few fun tasks to get you thinking about art and photography before your first lesson.

There are 15 artistic tasks below. As normal transition isn't possible, we have put together 15 tasks for you have ago at at home that will hopefully get you prepped for you start at Astrea Academy Dearne.

Draw a self portrait - Use a photo to mirror to help you

Loo Roll? Create something using an empty loo roll - search loo roll art.

Phone art Draw over a photo you have on your phone using a drawing app (Sketch is free)

Who is your hero? – draw a picture of a hero whoever it may be.

MUSIC ART: Listen to your favourite song and create a piece of art while listening. Draw, paint ect!

Draw an image of the one thing you will miss about your primary school.

Draw your bedroom. Whether it be tidy or messy (or both 2

Create a continuous line drawing maybe choose something to base your drawing on.

Take 4 photos of you and your family doing something together during this isolation time.

Still life -choose 3 objects in your home - arrange them and sketch them!

NATURE! Draw something in your garden you can see from you window.

Find your favourite pair of shoes - draw your shoes and don't forget to add colour!

We would love to see what you've been up to so get your parents to post your work on and tag @dearnethearts

> FOOD! Draw something you have eaten today.

Draw who ever you live with as an emoji. Make them look at crazy as you like.

YOUTUBE Search "Painting with coffee challenge" - mix water and coffee and give it go!





Vicky Conway – Vice Principal

Shadow Characters

Taskı Choose an object and place it

on a piece of white paper. Shine a light around it until you see a fun and interesting shadow shape. Use a pen to turn it into a character. Let your imagination run wild! Take a photo. Email the photo to your

teacher.







Outdoor Photography inspired by Andy Goldsworthy!!


Andy Goldsworthy is a British artist known for his sculptures involving natural materials such as rocks and the passage of time.

Andy Goldsworthy is a naturalist, meaning that all of his art is related to nature.

He is **inspired** by all aspects of the natural world, including snowflakes, twigs, icicles, reeds, tree roots, and rocks.









Task!! Have a go at creating your own art inspired by the work of Andy Goldsworth. You could create it using rocks or leaves you find in your garden and don't forget to photograph it!! You could arrange rocks, leaves, twigs into a shape and then photograph them with a camera or phone at different angles and heights!!



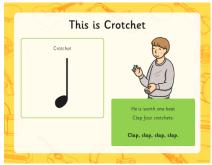
Music at Astrea Dearne




We can't wait to meet you all in September.

Below are a few fun tasks to get you thinking about music before your first music lesson.

Here are some rhythm notations you might have seen before:



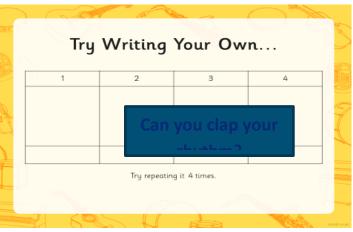




Using crotchets and quavers I want you to compose your own 4 beat rhythm in the box below. I have given you an example to help you.

Example:






A stave is where we write our musical notes. There are always 5 lines and 4 spaces in-between. Look at the letter names on the stave below:



There is always a treble clef at the start of a new stave. It means you play those notes with your right hand.



Using the above to help you name the following notes:





Practical task

Singing makes you feel good and we like to sing lots in year 7. I would like you to choose a song that you really like and listen to it lots using 'You tube'. Practice singing along with the original artist until you start to feel confident.

When you have your confidence and you know the words off by heart you can try singing it with the karaoke track. This means the lead singer will be you not the original artist so you have to know the melody (tune) really well.

When you feel you have sung it as well as you can you need to record yourself and watch it back. Did you sound confident? Were you stood tall and not slouching? Did you look like you were enjoying yourself? What would you have liked to have done better?

Listening task

Listen to a cover version of your chosen song. That means someone else other than the original artist is singing the song. Think about which version you like the best and why? What is similar? What is different? Has the cover artist done a good job of making the song their own and not just copying the original?

Hope you have enjoyed the taster activities? Music will be very practical and hopefully you will find it lots of fun. If you are wanting to have instrumental lessons on either drums, guitar, voice and piano/keyboard then you need to come and find me as soon as you can in September to reserve your place.

Thank you.....see you soon.....Mrs. Davis

PS The tricky notes in the notation task was D on line 2 and G on line 4.



Drama at Astrea Dearne

Below is a fun task for your first lesson in drama!

The Performing Arts: Drama



Welcome to Drama! On your journey in becoming an amazing actor, the perfect performer and a dynamic director, we at Astrea Academy Dearne have lots of cool things for you to do!

My task for you!

I would like you at home to dress up as your favorite character from a film, book or TV program!

I would like you to then write about the following things:

- What is your character from?
- Why you have chosen that character?

Remember, this task is a bit of fun so enjoy it! Parents and carers are more than welcome to have a go too!

My Character

The film I have chosen for my character is from The Hitchhikers Guide to the Galaxy.

The Character is called Arthur Dent. Arthur was the 'hapless apedescended human man from Earth' who finds himself in wild adventures around the Universel

I chose this character because I love this book!

It was the first book, growing up, I read all the way through. The adventures Arthur and his friends go through have taught me not to panic, and to always know where my towel is!







The Hitchhiker's Guide to the Galaxy is a comedy science fiction series created by Douglas Adams.

Originally a radio comedy on BBC Radio in 1978, it was later adapted to other formats, including stage shows, novels, comic books, a 1981 TV series, a 1984 video game, and 2005 feature film! It's that good!



PE and Nutrition at Astrea Dearne

PE and Nutrition Transition

Welcome to PE. There are 5 PE and Nutrition teachers in school, these are -

Mr. Richardson (Head of PE and Nutrition) Miss Green (Head of school House System) Mr. Hazard Mr. Joyce



We are looking forward to seeing you all and developing your sporting skills and understanding of how the body works. Below are some tasks we would love you to try and complete before you join us.

- 1) Write a report telling us what sports you play outside of school and to what standard you play them.
 - For example, you could say you play rugby for Dearne Valley Bulldogs and play football in the park with your friends.
- 2) What activities are you most excited about doing in PE and nutrition at Astrea Academy Dearne? Have you got any concerns about doing PE at secondary school?
- 3) Choose your favourite sport and create a beginner's guide for this sport. Make it as colourful and as informative as you can. Include information such as how many players are needed, where the sport is played, important rules and the scoring system.
- 4) We have a lot of extra-curricular sports clubs at Astrea Academy Dearne, this is your chance to ask us to put a club on for you. Create a poster to advertise an after school club of your choice on any day you want. We have lots of space so you can decide where you want us to hold the club. These spaces include a sports hall, an activity hall, the main hall, the AstroTurf, school fields, netball courts and tennis courts. After school clubs start at 3pm and run until 4pm.
- 5) Draw an outline of the human body and label whereabouts in the body at least 15 different bones are.



- 6) Draw an outline of the human body and label whereabouts in the body at least 15 different muscles are.
- 7) Thinking about PE you have done before can you tell us why warming up and cooling down is important?
- 8) If you have access to you tube, complete a Joe Wicks daily workout and then answer the questions below. If you do not have access to you tube, then complete these exercises -Jog on the spot for 30 seconds, have 30 second rest, then do star jumps for 30 seconds and have 30 second rest, then do sit ups for 30 seconds and have 30 second rest, then do press ups for 30 seconds and have 30 seconds rest, then sprint on the spot for 30 seconds and have one-minute rest – then do all of these again.

Questions -

- i) What changes did you feel happening in your body whilst you were exercising?
- ii) Did you notice anything happen to your heart rate? Why do you think this happened?
- iii) If you did this a few times a week every week for a few months what do you think would happen to your body? Why?
- 9) Write down your 12 favourite foods then split them in to these 3 columns –

Good for you	Not sure	Bad for you

- 10) My favourite meal create a poster explaining what your favourite meal is. Try to split the different foods in the meal into the different food groups.
- 11) Safety in the kitchen is very important when we start cooking in lessons, create a poster we could put up in the cooking room explaining how important it is to be safe in this classroom.
- 12) We will be making lots of food in cooking lessons. What meal would you really like us to make? For this we would like you to write down all of the ingredients needed and the also write the method used to make the dish.

We are looking forward to working with you for the next 5 years.



Transition Week 1 – Activities

FRIDAY	THURSDAY	WEDNESDAY	TUESDAY	MONDAY	ACTIVITY
Write down your morning routine for when you join Astrea Dearne. For example: set my alarm for 7.15am	What is the school's expectation for attendance as a percentage?	What should you do if you are not going to be in school? Who should you contact at school? What is the telephone number?	Ask a family member about how they felt when they transitioned to secondary school. Even better if they are here already!	On your daily walk today, walk from your home to school and back, or look up what bus you will need to catch and the time.	Preparation for secondary school.
What three qualities would make you a great new friend to have to someone from another primary?	What are three hobbies or interests you have that you could discuss with a new friend?	Which subjects are you excited to study when you join us?	What are two things you would like improve about yourself or your learning when you join us?	What are three things you are confident about with yourself and your learning?	Developing Self Confidence and Wellbeing
Drama: Practise, by using a mirror, different facial expressions/emotions such as: happy, sad, frightened, confused, embarrassed, confident	MFL: If you have access to the internet, download the quizlet app. Start learning French or Spanish.	Science: Research about animal and plant cells. What do they look like? What's inside them? What do the different parts do? How are they similar/different?	Maths: Recall the times tables for 3,6 and 9. Draw 4 pizzas cut into 8 slices, then shade the number of slices that represent the following fractions 14, 15, 3/8, 5/8	English: Write a short descriptive story about how you imagine your first day at Astrea Dearne to be.	Subject Knowledge
Mini work out: 25 bunny hops 25 star jumps 1-minute climb 25 sit ups 2 minutes jogging	Mini work out: 25 press ups 25 high kicks 1-min mountain climbers 25 Bicycle crunches 25 high knees	Mini work out: 25 Squat jumps 25 lunges 1-minute plank 25 high knees 25 sit ups	Mini work out: 25 burpees 25 jumping jacks 1-minute skipping 25 Bicycle crunches 25 high knees	Mini work out: 25 sit ups 25 star jumps 1-minute jogging 25 press ups 25 squats	Staying Active
Who are our safeguarding leads in school should you have a problem?	What is the school's address and telephone number?	What are the names of the 5 houses and who is the head of each house?	Who are the 5 heads of year?	Who is the Principal? Who are the three Vice Principals?	Getting to Know Us (Use our website: www.astreadearne.org)



Transition Week 2 – Activities

FRIDAY	THURSDAY	WEDNESDAY	TUESDAY	MONDAY	ACTIVITY
Write down your after school/weekend routine for when you join Astrea Dearne. For example: Tuesday athletics club, Wednesday homework 3.30-5pm, Sunday family time.	What items of school uniform will you need for September? Check out the information in your transition packs.	Make a list of what equipment you may need in your school bag each day.	Write down three questions you would like to ask on your transition day.	From your alarm going off, time how long it takes you to get up and be ready to set off to school so you know what time to set your alarm for to be here on time.	Preparation for secondary school.
Write down three conversation openers to introduce yourself to a new friend at transition? e.g. I really like your hair style that suits you, my name is	What are your three proudest achievements to date that you could share with your new form and form tutor?	Who haven't you spoken to in ages? Send them a letter or an email today and tell them you were thinking of them.	What is the kindest thing you saw/watched/heard someone else do yesterday?	Write down something kind you have done during lockdown that you could discuss with a new friend on transition.	Developing Self Confidence and Wellbeing
Geography: Draw a map of your local area with a key; include key landmarks like schools, shops, monuments, areas of water, parks etc.	Art: Create a mood board for transition. Draw all the things that will make you happy about coming to school. Consider your colour choices for happy.	Science: What is a force? Can you name some examples of forces and where they may have an effect.	Maths: How many mms in a cm, and a m? How many cm in a m? How many m in a km? How many g in a kg? Write the following as kg: 200g, 155g, 31g, 735g	English: Write a poem about your experience of lockdown.	Subject Knowledge
Mini work out: 25 spider man lunges 25 star jumps 1-mountain climbers 25 sit ups 2 minutes jogging	Create your own: Design a work out using using at least 5 different exercises.	Mini work out: 25 Squat jumps 25 lunges 1-jumping 25 high knees 25 sit ups	Create your own: Design a work out using tinned veg or beans, pairs of socks, bottle of water, skipping rope, 2 objects of your choice.	Mini work out: 25 sit ups 25 frog jumps 1-minute jogging 25 press ups 25 squats	Staying Active
What building does the school share a car park with?	Using the website, find the names of three English teachers.	What are the names of the two value words for each house? Write a definition for each of those value words.	Which house do you think you would like to be part of? Write a paragraph telling us why.	What charity is assigned to each of the houses?	Getting to Know Us (Use our website: www.astreadearne.org)



Transition Week 3 – Activities

FRIDAY	THURSDAY	WEDNESDAY	TUESDAY	MONDAY	ACTIVITY
Make a checklist for secondary school readiness that you can go through the week before we start in September.	Set yourself 3 SMART targets for the start of Y7. Specific, Measurable, Attainable, Relevant, Time- bound.	We love to have student voice, and our student leaders are fab. Design an anti-bullying poster for our anti-bullying ambassadors to use.	Points mean prizes. Make a list of all the things you think will get you positive points and rewards at The Dearne!	What will you have for your lunch? Make a meal planner for if you will make your own or eat from the menu under the parent section on our website – catering	Preparation for secondary school.
Send a postcard to someone you miss.	Complete three tasks that will help support your local environment, such as: picking up litter from in front of your house, recycling the rubbish from your home, picking things to donate to a charity shop etc.	Write a paragraph about someone who inspires you and read it to someone in your home.	Design a thank you poster for key workers that you can put up in your window.	Complete three tasks around the home to support the adults looking after you. This could be putting the washing out, washing dishes, tidying up etc.	Developing Self Confidence and Wellbeing
ADT: Create something for living things in your garden or outside, such as a bug hotel or a bird feeder by recycling a plastic bottle.	History: If you have access to the internet, research a historical monument from your local area, even better if you visit it on one of your walks.	Science: Find a flower from your garden or from your walk. Draw it and label the parts. Then research and write a paragraph about photosynthesis.	Maths: Mental maths: ask someone at home to read you your food shop receipt for this week and add up your family's total spend.	English: Write a short review for one of your favourite books. What happened? Who was your favourite character and why?	Subject Knowledge
Mini work out: 25 bunny hops 25 star jumps 1-minute climb 25 sit ups 2 minutes jogging	Mini work out: 25 press ups 25 high kicks 1-min mountain climbers 25 Bicycle crunches 25 high knees	Mini work out: 25 Squat Jumps 25 lunges 1-minute plank 25 high knees 25 sit ups	Mini work out: 25 burpees 25 jumping jacks 1-minute skipping 25 Bicycle crunches 25 high knees	Mini work out: 25 sit ups 25 star jumps 1-minute jogging 25 press ups 25 squats	Staying Active
What flag is on the flagpole outside of school?	How many horses are there in the field across from school?	In the about us section on the website, read some of our past newsletters, or even some of our lockdown ones on the newsfeed.	Which house is your favourite? Write an application to become a house captain. What qualities do you think you will need?	On the student section of the website, read about the Duke of Edinburgh Award	Getting to Know Us (Use our website: www.astreadearne.org)



Transition Week 4 – Activities

I ransition week 4 – Activities						
FRIDAY	THURSDAY	WEDNESDAY	TUESDAY	MONDAY	ACTIVITY	
Please note: When you join you will receive your own school email address. With this you will be able to download the Microsoft office package for free on up to 5 devices!	Our careers centre is based at the front of school. Research three careers that interest you to discuss with Mrs Carruthers our CEAIG lead.	Use https://www.astreadearne.org/wp-content/uploads/2019/11/House-content/uploads/2019/11/House-Rewards-2019-20.pdf To find out how to get rewards,	Summarise our rules about mobile phones, MP3 players and ear phones,	From our uniform expectations what is acceptable and not acceptable in relation to make up and uniform.	Preparation for secondary school.	
Design yourself an introduction profile to share with pupils form different schools. Who are you, what are your interests, what are some of your best qualities etc.	Design and make a healthy balanced meal for your family. Tweet or email us your pictures.	Write a letter to yourselfabout what you want achieve both academically and personally by the end of Y11. Seal in an envelope and save for Y11!	Paint a pebble or slide of a log with a transition design for 2020 and hide it along your daily walk route or in your garden.	What has been your favourite experience/proudest moment of primary school? Write a postcard to your Y6 teacher to tell them.	Developing Self Confidence and Wellbeing	
History: Who was Henry the VIII? Complete the history lesson on Henry VIII using the following bitesize link. https://www.bbc.co.uk/bitesize/articl	Art: Create a drawing, painting or collage of your local community and what makes you proud of your area.	Science: Define the term acid and alkali. Can you name some examples of acids and alkalis in your home? https://www.bbc.co.uk/bitesize/topics/zn6hvcw	Maths: Sign up to #SecondaryReady maths course with www.learning.sparx.co.uk/secondary-ready	English: Complete the following English lesson on BBC bite size: https://www.bbc.co.uk/bitesize/articles/zww47h	Subject Knowledge	
Mini work out: 25 spider man lunges 25 star jumps 1-mountain climbers 25 sit ups 2 minutes jogging	Create your own: Design a work out using using at least 5 different exercises.	Mini work out: 25 Squat jumps 25 lunges 1-jumping 25 high knees 25 sit ups	Create your own: Design a work out using tinned veg or beans, pairs of socks, bottle of water, skipping rope, 2 objects of your choice.	Mini work out: 25 sit ups 25 frog jumps 1-minute jogging 25 press ups 25 squats	Staying Active	
At Astrea Dearne our pupils, parents/carers/ staff and community all work together. What # slogan do we use?	What is the name of our SEND provision in school? Awarded an area of excellence by challenge partners in 2019.	How many grade 9s were achieved at Astrea Academy Dearne last year?	What interesting thing occurs every Friday at Astrea Academy Dearne?	Which house is currently top of the leader board? Use twitter and @MissGreen_PE (Head of House) to find out.	Getting to Know Us (Use our website: www.astreadearne.org)	

